





The AE Techron **T1000 Magnetic-Field Susceptibility Transformer** was designed to exceed the AF Magnetic Field susceptibility test requirements of DO 160 Section 19 and Boeing D6-16050-5 Section 7.2.

It may also be used as 10-to-1 step-down transformer for output currents of up to 100 $\ensuremath{\mathsf{A}_{\mathsf{RMS}}}.$

The T1000 transformer provides up to 300 A-m and is able to generate up to 100A. The turns ratio provides a ten-to-one step down to the secondary winding.

The T1000 provides convenient input connectors via binding posts. Standard 0.75inch spacing of binding posts allows use of standard plugs. Output is via Multi Contact 125A plugs.

A 12-amp circuit breaker protects the unit against over-current conditions. A rugged, impact-resistant case and robust design protects the transformer from accidental damage.

The T1000 transformer is for use by experienced staff.

T1000 Transformer

for Magnetic-Field Susceptibility Testing

For testing to these Specifications:

- DO 160 Section 19
- Boeing D6-16050-5 Section 7.2

Features

- Up to 100 A_{RMS} secondary current
- Exceeds AF Magnetic Field test requirements of DO 160 Section 19 and Boeing D6-16050-5 Section 7.2
- Circuit breaker protected from over-current
- Durable steel and high-density polyethylene case for impact resistance

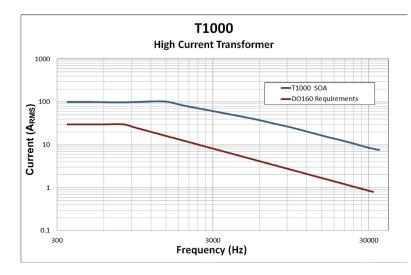


Figure 1 – T1000 Maximum SOA (safe operating area)

Information subject to change. www.aetechron.com

03/17/2017



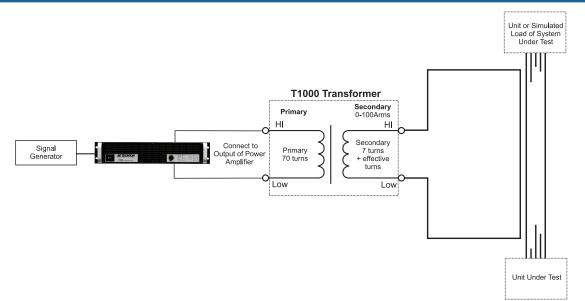


Figure 2 – Sample Application: DO 160 Section 19 Test Load Wiring

Specifications

Performance Specifications

Primary: 200 V_P maximum

Secondary: 20.0 V_P maximum output

Dielectric Test: 1200 VDC

Turns Ratio:: Ten-to-one step down

Protection: Input power-protected via circuit breaker

Controls and Connectors (see Figure 3)

Input Terminals: 4-way binding posts

Output Terminals: Multi Contact 125A plugs

Circuit Breaker: Primary input limited to12A; push to reset

Physical Characteristics

Case:

Steel interior shell with a durable external shell made from high-density polyethylene for impact resistance.

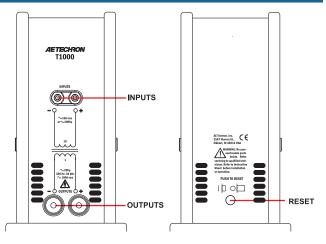


Figure 3 – T1000 Controls and Connectors

Operating Conditions,

Temperature: 10°C to 40°C (50°F to 104°F) **Humidity:** 70% or less, non-condensing

Recommended Ambient Temperature: 25°C (77°F)

Cooling: Natural air convection

Weight: 15 lbs. (6.8 kg)

Dimensions (WxDxH):

5.25 in. x 10.375 in. x 9.75 in. (13.3 cm x 26.4 cm x 24.8 cm)

AE Techron Sales Representative

Information subject to change. www.aetechron.com