FLIR T1030sc

HD THERMAL IMAGING FOR R&D APPLICATIONS

HD PERFORMANCE IN A PORTABLE, HANDHELD INFRARED CAMERA

1024 x 768 HD



The World's Sixth Sense™

\$FLIR

www.flir.com/T1030sc

INTRODUCING THE FLIR T1030sc

OUTSTANDING HD INFRARED PERFORMANCE, BUILT ON 50 YEARS OF EXPERIENCE

Born out of five decades of infrared expertise, the FLIR T1030sc is designed for engineers, researchers, and scientists who need exceptional resolution and thermal sensitivity in a flexible, battery-powered, handheld package.

The T1030sc is a high-speed imaging and measurement camera that records 1024 x 768 HD resolution images at 30 frames per second. Stream lossless HD data at 120 Hz via the high-speed interface (HSI), or capture windowed areas at up to 480 Hz. The camera offers a thermal sensitivity of < 20 mK (NETD) and wide temperature ranges with calibrations up to 2000°C.

The T1030sc system includes FLIR OSX[™] Precision HDIR optics, featuring an ultrasonic drive, ambient temperature drift compensation, and parasitic radiation protection. View, acquire, analyze, and share the imagery in FLIR's ResearchIR Max or with MathWorks[®] MATLAB. For even more flexibility, integrate data into your own enterprise platform through ATLAS SDK.

EXPERT FEATURES FOR EXPERT NEEDS:

- High definition LWIR imagery from an uncooled, portable system
- Thermal sensitivity that's 2.5 times better than industry standard
- Battery-powered, handheld camera goes where you need it
- Records high-speed radiometric video, up to 480 Hz with windowing
- Control and analyze directly from included FLIR ResearchIR Max or 3rd party software
- Wide temperature range for capturing dynamic thermal events
- Never miss a hot spot record continuous radiometric video
- Customized functionality to fit your expert needs



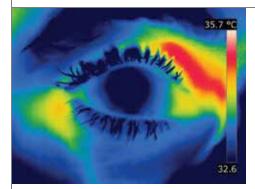
FLIR 2-5-10 WARRANTY


The T1030sc is covered by our revolutionary FLIR 2-5-10 Warranty when registered within 60 days of purchase.


- 2 Years on camera parts and labor
 - 5 Years on Li-Ion batteries
 - 10 Years on the IR detector


Only FLIR can provide peace of mind like this, because only FLIR makes its critical camera components from the ground up.














HIGH DEFINITION, HIGH SENSITIVITY THERMAL IMAGING FROM A FLEXIBLE, BATTERY-OPERATED, HANDHELD CAMERA





T1030 KEY FEATURES

OUTSTANDING IMAGE QUALITY

1024 x 768 LWIR detector offers high resolution and exceptional thermal sensitivity

FLIR VISION PROCESSOR™

MSX[®], UltraMax[™], and adaptive filtering algorithms ensure the sharpest, most detailed images with the least noise

WIDE TEMPERATURE RANGE

Temperature calibrations up to 2000°C, allowing for the capture of dynamic thermal events

PORTABLE, HANDHELD, AND BATTERY-POWERED

This science unit is easy to take and use wherever you need it, whether that's in a research lab or out in the field

CONFIGURABLE TO YOUR NEEDS

Four programmable buttons, rotating optical block, optional microscope mount, and more help conform this camera to your research needs

AVOID GLARE IN BRIGHT SURROUNDINGS

High resolution viewfinder with glare reducing eyecup makes scanning easier outside the lab

STREAM OR RECORD RADIOMETRIC VIDEO

Store real-time HD radiometric data in the camera or stream at up to 120 Hz (480 Hz with windowing)

FLIR OSX[™] PRECISION HDIR OPTICAL SYSTEM

Provides high-fidelity imagery and accurate temperature measurements, from the telephoto to the microscopic lens


WIRELESS CONTROL AND DATA SHARING

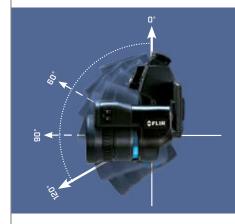
Wi-fi communication simplifies image sharing, remote control and viewing, and quick reporting from the field

OUTSTANDING IMAGE CLARITY; EXCEPTIONAL PRECISION OPTICS; PORTA

ULTRAMAX[™]

FLIR's UltraMax is a unique processing technique that allows you to generate reports with images that have up to four times as many pixels and 50% less noise than standard native images. More pixel coverage with UltraMax helps fill in inactive gaps, producing denser temperature measurements for greater thermal accuracy from even farther away.











OPTIMAL ERGONOMICS:

- Rotating optical block puts any target in comfortable viewing range
- Target and scan in bright daylight with high-resolution viewfinder
- Dynamic focus control adjusts to your touch
- Designed to be comfortable in your hand for long-term use

EASE OF USE:

- Highly responsive touch screen makes menu navigation easy
- Wi-Fi for image sharing & remote control via smart devices
- Voice, text, or sketch annotations add important detail to images

PORTABILITY, FLEXIBILITY:

- Full recording functionality under battery power
- On-camera measurement tools and analytics
- Programmable buttons and measurement functions

BLE, ERGONOMIC DESIGN – THE INNOVATIONS YOU'VE ALWAYS WANTED





HIGH PERFORMANCE LENSES:

- Lenses designed specifically for use with HD detectors
- Integrated temperature sensors for accurate measurements
- Interchangeable zoom and microscope lenses
- Responsive ultrasonic focus drive

INTEGRATION AND COMMUNICATION:

- Stream high-speed data through FLIR High-Speed Interface (HSI)
- Control camera and share data from FLIR ResearchIR Max
- Integrate with your enterprise software through ATLAS SDK
- Control camera and stream directly to MathWorks® MATLAB


STREAMLINED DATA CAPTURE AND ANALYSIS

FLIR ResearchIR Max is a powerful thermal analysis software tool for FLIR R&D / Science cameras. It provides camera control, highspeed data recording, image analysis, and data sharing.

This software connects directly with the T1030sc and supports multiple acquisition options, including high-speed burst recording and slow-speed data logging. This software is highly customizable, with the ability to set everything from the number of frames acquired to the thermographic and radiometric calibrations.

ResearchIR Max offers real-time image analysis with spots, lines, and other measurement tools. This software's charting and plotting capabilities include line profiles, histograms, and temporal plots for all measurement tools.

For even greater flexibility, FLIR thermal imaging cameras work seamlessly together with standard R&D software programs such as MathWorks[®] MATLAB. You can access MATLAB scripts directly from ResearchIR for customized thermal analyses and processing. Create plots and reports, or process data as MATLAB code. MATLAB offers object detection and tracking, as well as thermal image enhancements such as filtering, segmentation, and statistics.



SPECIFICATIONS

Model Number	FLIR T1030sc			
Imaging and Optical Data				
IR Sensor	1024 × 768 pixels			
Thermal Sensitivity/NETD	< 20 mK at +30°C (+86°F)			
Lens Choices	12°, 28°, 45°, 50 µm Close-up			
Minimum Focus Distance	0.4 m (standard lens)			
Spatial Resolution/IFOV	0.47 mrad (standard lens)			
Focus	Auto, continuous auto, manual			
Digital Zoom	1-8x continuous			
Detector Type	Focal Plane Array (FPA), uncooled microbolometer			
Spectral Range	7.5 - 14 µm			
Detector Pitch	17 μm			
Display	4.3 in., 800 x 480 pixel capacitive touch screen			
Auto Orientation				
	Automatic landscape or portrait			
Viewfinder	Built-in; 800 x 480 pixels			
Image Presentation Modes	Eull color IP image			
Thermal Image Visual Image	Full color IR image			
	Full color digital image			
MSX®	Embosses visual details onto the full resolution thermal image, providing perspective and allowing you to read labels			
UltraMax™	Unique super-resolution process quadruples pixel count, up to 3.1 MP			
Measurement				
Object temp. range	+100°C to +650°C (+212°F to +1202°F)			
	-40°C to +150°C (-40°F to +302°F)			
	+300°C to +2000°C (+572°F to +3632°F)			
Accuracy	$\pm 1^{\circ}$ C ($\pm 1.8^{\circ}$ F) or $\pm 1\%$ at 25°C for temperatures between 5°C to 150°C.			
Measurement Analysis	±2°C (±3.6°F) or ±2% of reading at 25°C for temperatures up to 1200°C			
Measurement Tools	10 spotmeters, 5+5 areas (boxes, circles) with max./min./average			
Measurement Presets	No measurements, center spot, hot spot, cold spot, User Preset 1, User Preset 2			
Emissivity Correction	Variable from 0.01 to 1.0 or selected from materials list			
Measurements Correction				
	Emissivity, reflected temperature, relative humidity, atmospheric temperature, object distance, external IR window compensation			
Automatic Gain Control	Manual, Linear, Histogram			
Color Palettes	Iron, Rainbow, Rainbow HC, White hot, Black hot, Arctic, Lava			
Color Alarm (Isotherm)	Above/below/interval			
Measurement Function Alarm	Audible/visual alarms (above/below) on any selected measurement function			
Storage of Media				
Storage Media	Removable SD card (Class 10)			
Image Storage	Standard JPEG, including digital photo and measurement data			
Time Lapse	15 seconds to 24 hours			
File Formats	Standard JPEG, measurement data included			
Video Recording/Streaming	CSQ, measurement data included			
Time Constant	< 10 ms			
Frame Bate	30 Hz, full window, in camera			
	120 Hz, full window, with HSI to computer			
	480 Hz, ¼ window with HSI			
Radiometric IR-Video Recording	Real-time radiometric recording to SD card			
Non-Radiometric IR-Video Recording	H.264 to SD card			
Radiometric IR-Video Streaming	Real-time radiometric streaming via USB			
Non-Radiometric IR-Video Streaming	H.264 video using Wi-Fi or USB			
Induction in video Streaming				

Digital Camera					
Digital Camera		Field of View Match: adapts to the IR lens			
Video Lamp		Built-in LED light			
Image Annotations					
Voice		60 sec (via Bluetooth) stored with the image			
Text		Add table. Select between predefined templates			
Image Description	age Description		Short note stored in JPEG exif tag		
Sketch		Draw on thermal/digital photo or add predefined stamps			
		Separate PC software with extensive report generation			
Additional Information					
GPS, Compass		Location data, camera direction automatically added to every image			
Laser Pointer		Dedicated button, position is automatically displayed on IR image			
Interfaces		USB-micro-AB, Bluetooth, Wi-Fi, HDMI			
USB, Connector Type		USB Micro-B Data transfer to and from PC			
		Uncompressed colorized video			
Battery		Rechargeable Li-ion polymer battery			
Battery Operating Time		> 2.5 hours at 25°C (+68°F)			
Charging System		In camera (AC adapter or 12 V from a vehicle) or 2-bay charger			
Charging Time		2.5 hours to 90% capacity			
External Power Operation		AC adapter, 90-260 VAC input, 50/60 Hz or 12 V output from a vehicle (cable with standard plug, optional)			
Power Management		Automatic power-off functionality, user-configurable			
Storage Temp. Range		-40°C to +70°C (-40 to 158°F)			
Weight		1.9 kg (4.3 lb.) to 2.1 kg (4.6 lb.), depending upon lens model			
Tripod Mounting UI		UNC 1/4"-20			
System Includes:					
Infrared camera with lensFLIR ResearchBattery (2 each)Hard transportBattery chargerLarge eyecupHDMI-HDMI cableLens cap		sport case	SD card Neck strap Power supply, including multi-plugs USB cable, Standard A to Mini-B	HSI box Calibration certificate FLIR Tools download card User documentation on CD-ROM	
	Bluetooth	headset		Printed documentation	

TRAINING SUPPORT

SUPPORT FROM ITC

The mission of the Infrared Training Center is to make our customers and partners successful by enhancing their knowledge of IR technology, thermal imaging products, and relevant applications.

At ITC, you can take initial training courses in thermography, or receive more advanced training specific to research and development. All of our instructors are experienced thermal imaging specialists who have practical experience with numerous applications.

More information is available at www.infraredtraining.com



NASHUA FLIR Systems, Inc. 9 Townsend West Nashua, NH 03063

USA PH: +1 603.324.7600

PORTLAND

Corporate Headquarters FLIR Systems, Inc. 27700 SW Parkway Ave. Wilsonville, OR 97070 USA PH: +1 503.498.3547

CANADA

FLIR Systems, Ltd. 920 Sheldon Court Burlington, ON L7L 5L6 Canada PH: +1 800.613.0507

UK

FLIR Systems UK 2 Kings Hill Avenue Kings Hill West Malling - Kent ME19 4AQ United Kingdom PH: +44 (0)1732 220 011

www.flir.com/research NASDAQ: FLIR

EUROPE FLIR Systems Luxemburgstraat 2 2321 Meer Belgium PH : +32 (0) 3665 5100

SWEDEN FLIR Systems AB Antennvägen 6, PO Box 7376

SE-187 66 Täby Sweden PH: +46 (0)8 753 25 00

LATIN AMERICA

FLIR Systems Brasil Av. Antonio Bardella, 320 Sorocaba, SP 18052-852 Brasil TEL: +55 15 3238 7080

HONG KONG

FLIR Systems Co., Ltd Rm 1613-16, Tower II Grand Central Plaza 138 Shatin Rural Committee Road Shatin, New Territories Hong Kong TEL: +852 2792 8955

Equipment described herein may require US Government authorization for export purposes. Diversion contrary to US law is prohibited. Specifications are subject to change without notice.

For the most up-to-date specs, visit our website: www.flir.com/ T1030sc. ©2015 FLIR Systems, Inc. All other brand and product names are trademarks of FLIR Systems, Incorporated. Imagery used for illustration purposes only. 11/2015

